#### **KLM Safety Culture**

#### The next step

#### Brussels, November 2018



AIRFRANCE KLM

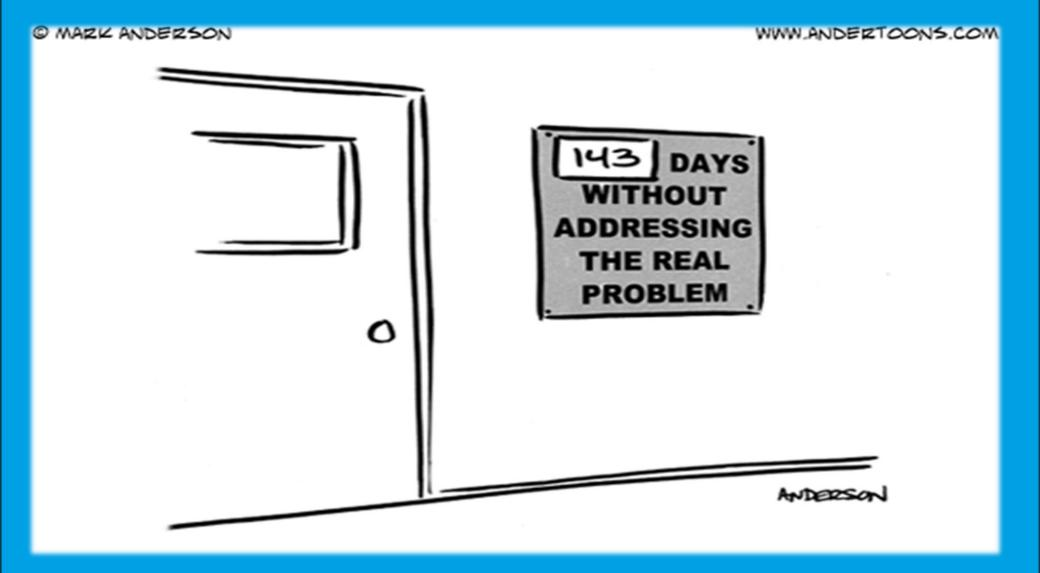


......



**Royal Dutch Airlines** 

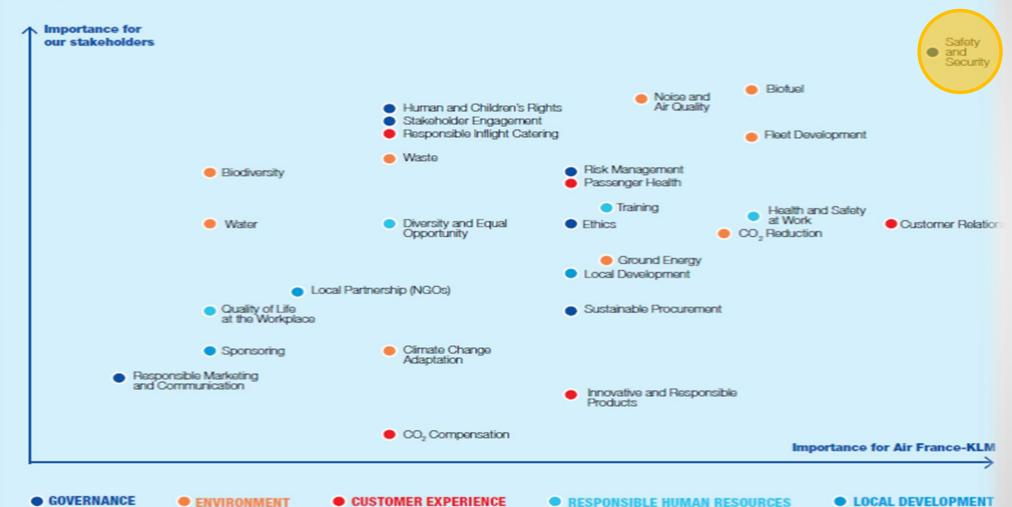








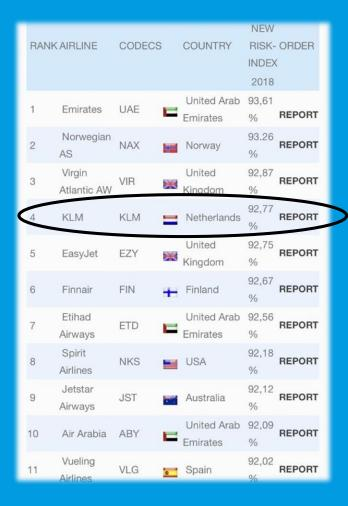
#### MATERIALITY MATRIX



3



# Safety @ KLM



- Ranking 2014: 5
- Ranking 2015: 5
- Ranking 2016: 5
- Ranking 2017: 5
- Ranking 2018: 4

### KLM wants to be a world leader on Safety



## Phase 1 : online survey

#### Generic

- 50 generic statements based upon 9 safety culture dimensions
  - developed & psychometric validated for European ATM
- Adapted for aviation in the Future Sky Safety project
  - Luton Airport stakeholders & European Cockpit Association research

#### **KLM specific**

- 30 KLM specific statements
- ISMS / KLM 5 Safety principles & 4 Safety domains

#### **Open feedback**





## Phase 2 : workshops

#### **Objective**

- 1. Outcome & understanding online survey
  - 'stories' behind the stats
- 2. Find improvemenet of the (I)SMS
  - Feedback on the survey



#### Organization

- 9 workshops
  - Flight Operations, Inflight Services, Cargo, KLM Cityhopper, Fleet Services, Security Services, Operations Control, ISSO, S&SPP
- ➤ 5 15 employees per workshop, 2 3 hours

#### Content

- Introduction
- Presentation on division results & feedback
- Determine the gap
- Suggestions for improvement

## Phase 3 : interviews with senior management

#### **Objective**

- 1. Inform management on division results
- 2. Receive feedback on division results

#### Organization



- 10 interviews
  - Fleet Services, E&M, ISSO, KLM Cityhopper, Flight Operations, Operations Control, Ground Services, Inflight Services, Cargo, International Stations
- Interviews on results, 30 60 minutes
- Review statements of the interviewees

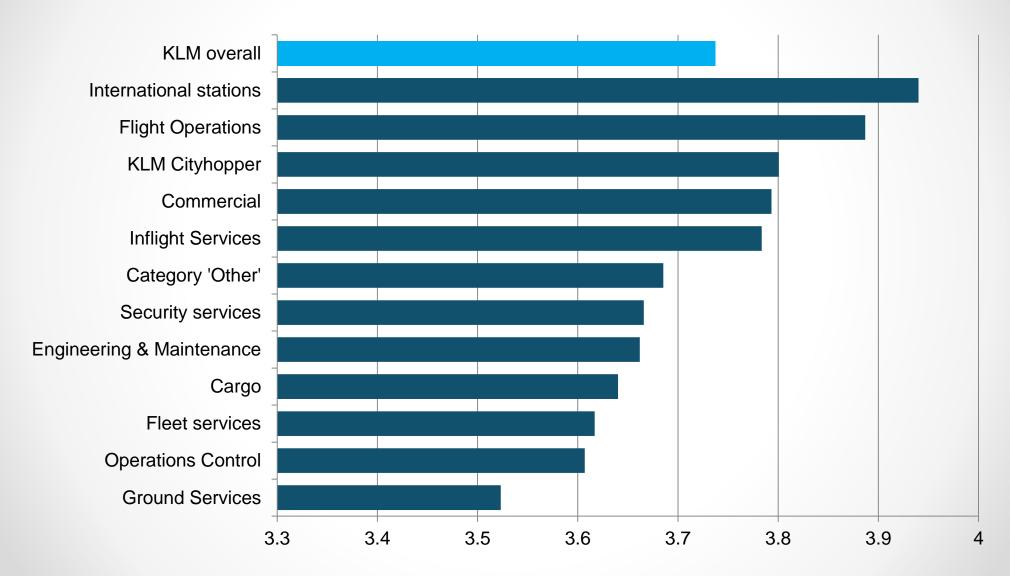
# KLM Safety culture survey / participation

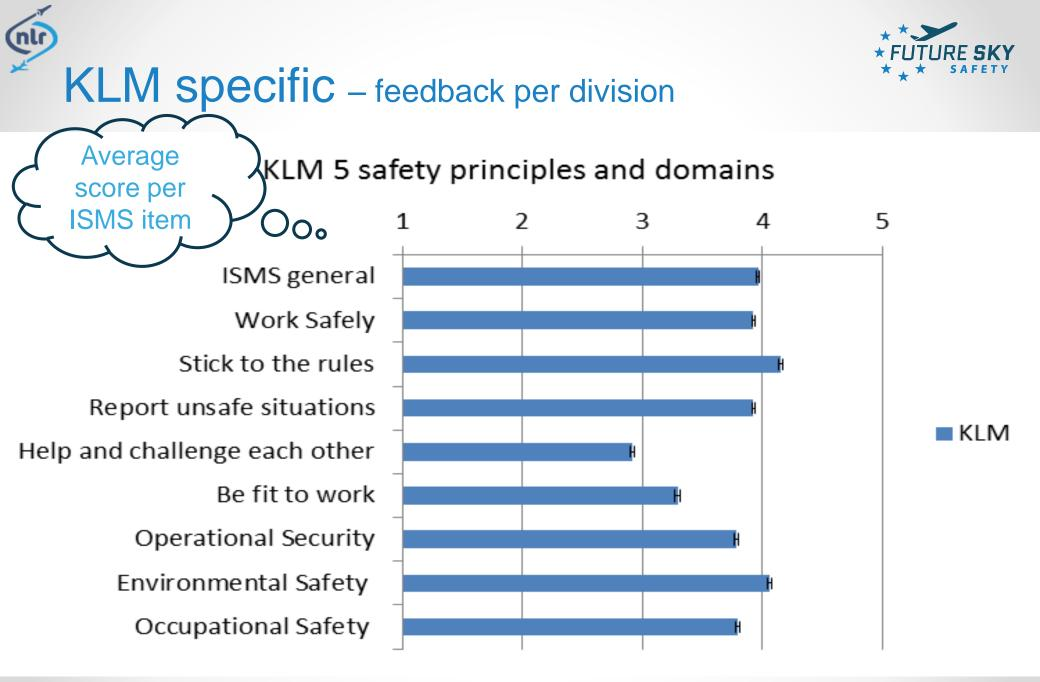
	Divisie	# uitgenodigd	# e-mail gezien	# doorgeklikt	# deelnemers	Deelnemers%	Deelnemers% 2012	-
	Flight Operations	2566	2262	889	782	30.5	38	
	Operations Control	52	46	42	37	71.2	64	
Ż	Inflight Services	9288	8193	3945	3597	38.7	32	
	Ground Services	6286	3016	1619	1354	21.5	19	
	Cargo	1444	749	479	395	27.4	18	
	Fleet Services	24	22	16	14	58.3	64	
	Engineering & Maintenance	4720	2798	1978	1692	35.8	43	
	Security Services	<b>124</b>	78	57	49	39.5	70	
	KLM Cityhopper	1499	1300	549	477	31.8	50	
	Commercial	309	207	151	122	39.5		
	International Stations	1.761	1.087	986	908	51.6		
	Totaal	32.370	22.338	12.647	11.041	34.1	33	
				· · · ·				

Me ....



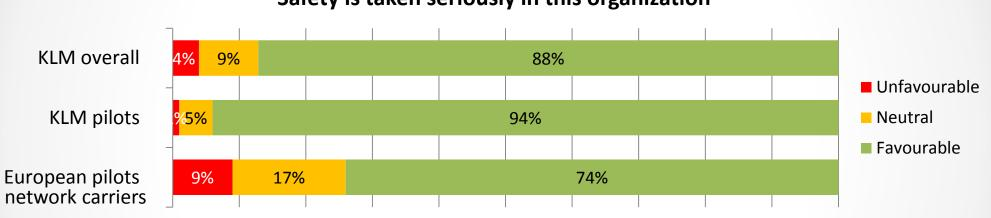
# Safety culture – feedback per division







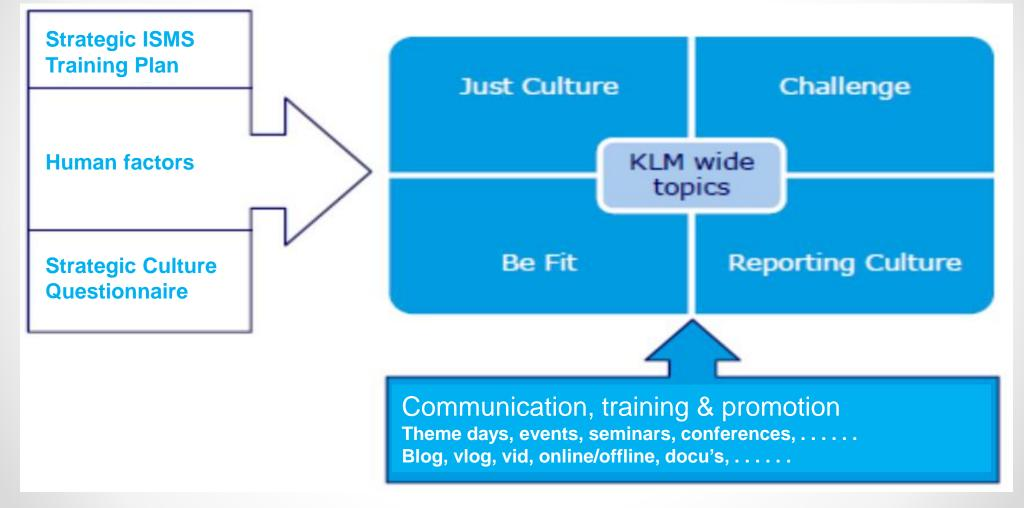




#### "Safety is taken seriously in this organization"



# Safety & Security Promotion Plan 2018





Communicatie matrix Safety Promotie juli - december 2018 (status 24SEP18)												
Month	General	Challenge	Be Fit	Reporting	Just Culture	Means & tools						
June		Yammer blogs	1. OCC Health week 2. Fatigue Knowledge Lunch	Q-pass (ISSO & AV)	Symposium WeView	1. Newsapp 2. Yammer blogs						
July	ISMS process scheme (animation)		KLM Cargo Tour de France		Filming COO & NP's	1. Newsapp 2. Yammer blogs						
August	Article Veiligheid Magazine			<i>See it, say it</i> campagne	Filming COO & NP's	1. Newsapp 2. Yammer blogs 3. Gadgets 4. Monitors						
September			1. Dam tot Dam run 2. Dam tot Dam walk		Filming COO & NP's	1. Newsapp 2. Yammer 3. Monitors 4. Posters						
October	1. Safety portal live 2. ISSO Open House 3. MOC process scheme	Management Group challenge	Health Portal live (31/10)	Reporting Vlogs (TLO & IFS)	1. JC film live 2. JC workshop with KLM WC	1. Newsapp 2. Yammer 3. Blauw article (December)						
November	<ol> <li>ISSO Hackaton</li> <li>Safety day management trainees</li> </ol>	ID challenge	Theme 24/7 (OCC)		1. JC division vids 2. JC Safety day & RAF							
December	<b>Blauw</b> magazine	Computer challenge	Walk & Talk meeting	Reporting campagne & See it, say it! @pp live	JC & Reporting	Campagne a/o 1. Newsapp 2. Monitors 3. Video (what happens with my report)						